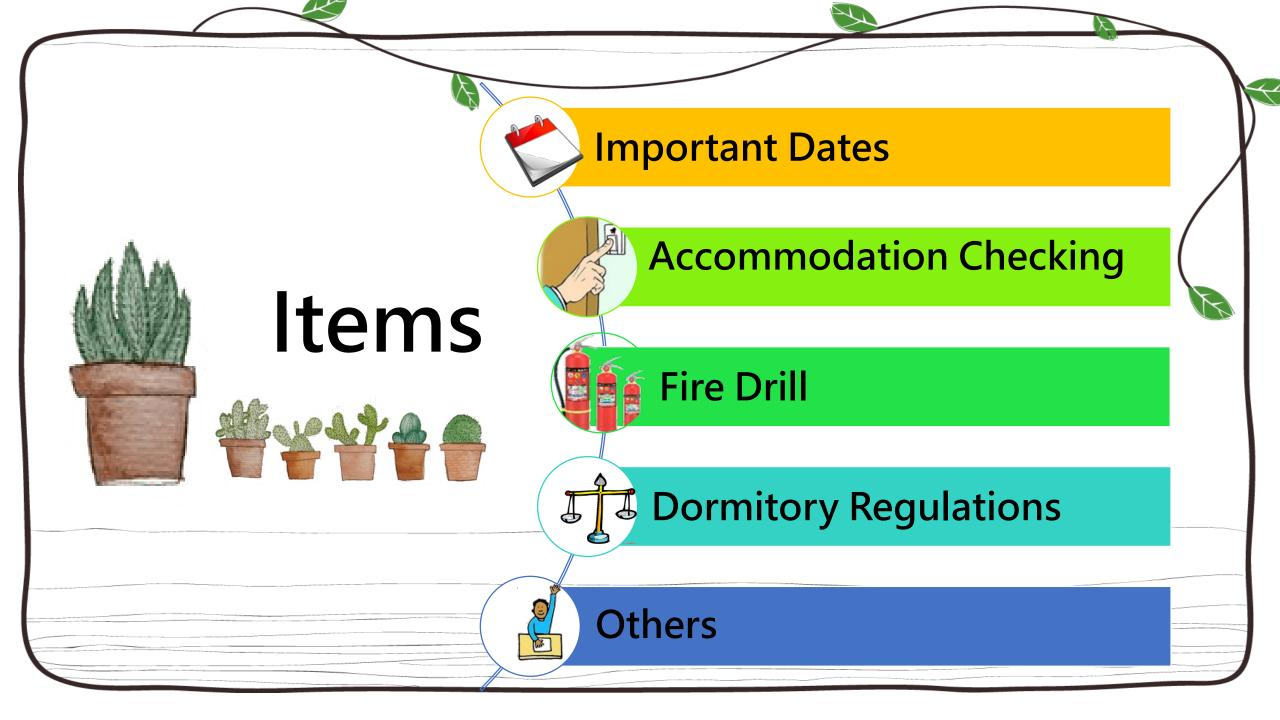
NDHU Student Dormitory Manual





Office of Student Affairs cares about you



Important Schedule

September						
Sun	Mon	Tue	Wed	Thur	Fri	Sat
13	14	15	16	17	18	19
		Dormitory 1 Welcome Party	Dormitory 3(Female) Welcome Party	Dormitory 7 Welcome Party	Dormitory 2 \ 4 \ 6 \ 7 Welcome Party	
20	21	22	23	24	25	26
		Dormitory 5 Welcome Party		Dormitory 6 Welcome Party	Dormitory 3(Male) Welcome Party	

Accommodation Checking

Date: 9/17 ~ 9/24

Time: At night



Check with the student ID Card

Purpose: To ensure that everyone sleeps in the right bed, so as not to affect the rights of future deductions.







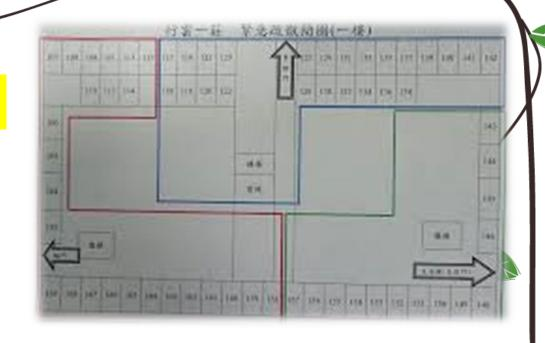




Fire Drill

Date: 10/15 (Tue.) & 10/16 (Wed.)

- ① Please attend at least one of the drills
- ② Roll call check at the designated exit according to the evacuation map
- 3 Take the room as a unit, together with your roommates



Emergency Evacuation Map

There will be an escape map behind the room door

If not, please ask for the dorm manager

If you do have unavoidable reasons for absence, please contact Mr. Chuang (03)890-6217.

21 : 00

Broadcasting "Earthquake Alert"



Broadcasting "Fire Alert"



Escape to designated route

Roll call checked by dormitory committee members

Exchanging Room or Dormitory Period

Date:9/14(Mon.)~9/18(Fri.) ,or on the 1st of every month(10/5(Mon). 11/2(Mon). 12/1(Tue). 1/4(Mon)). Location: 2^{nd} floor of administration building (Student Living Services Division) .

XOnly one application per academic year

(Exchange Students] Deposit refund

At the end of the semester, the room must be clear and the property must not be lost or damaged!

Dormitory Application (This is the most important part!!!)

Time: During the period of March and April.



Notifications:

- 1. Please update the newest information from the school website.
- Be sure to pay the deposit(\$2,000), otherwise your application will be cancelled.
- 3. Office of International Student Affair will not help you apply for the dormitory.





Notice for Garbage Disposal Notifications:

- 1. please separate your garbage and adhere to garbage truck times in order to properly dispose your garbage.
- 2. It is forbidden to discard waste in dormitory.
- 3. Garbage is divided into three categories: 1) Trash;
 - 2) Recyclable wastes; 3) Food wastes.



Inside the dormitory



No boys in girl area





No girls in boy area

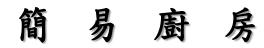


Laundry Room



Time: 08:00am-23:00pm

- ✓ Please arrive 5-10 minutes to wait for washing or drying
- ✓ You are responsible for your own laundry basket
- ✓ Do not throw foot pads and shoes into the washing machine and dryer





No personal cooker equipment


No garbage and food waste

房號(Dorm Number)

姓名(Name)

冰入日期(Storing Date)

Please put a sticker before you store your food



Refrigerator 🔊

We'll broadcast before cleaning.

If it's out of the rule, we'll throw it away.

The final cleaning date will be announced after manager decide it .

Please write your name, room number, student ID number and your food items in each dormitory refrigerator to avoid them being thrown out when the refrigerators are cleaned.

Hallway



No shoes

Raincoat and umbrella only in rainy days






No garbage

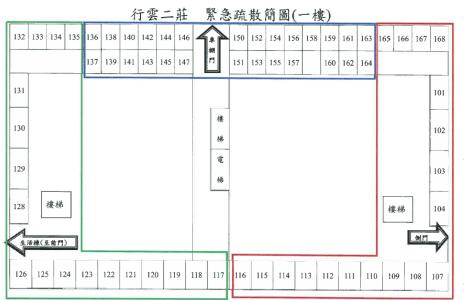
Room

Please keep it on the door.





1.File, one piece(with IP procedure)2.Drill escape route





Noise Prevention





Be sure to keep noise at a minimum in the dormitory, especially at night

----23:00----

You will be fined








Park your bicycle at right area.

Violators will lock the car

penalty of 4 hours of school services





【Dormitory Dormitory lobby/bathroom facilities cleaning and maintenance notice:

In order to maintain a clean environment in the dormitory, students shall be responsible for the cleaning of the living room and bathroom facilities of each floor accordingly.

Garbage Disposal: Please comply with the garbage truck schedule in order to dispose of your trash, and make sure to sort it properly.



